



The Cobra 290 Impact Crusher is a machine that provides class leading productivity, unmatched versatility and excellent fuel efficiency. The quick set up times, simple intuitive operation and ease of transport makes this machine an ideal solution for all applications

#### 1

#### **HOPPER**

- 3.3 m³ (4.3 cubic yards) hopper capacity
- Integrated pre-screen for fines removal
- Feeder speed auto regulates based on crusher load

#### 4

#### **ENGINE OPTIONS**

- Tier 3 Equivalent: Volvo D8 235kW (315hp)
- Tier 4 Final: Volvo D8 235kW (315hp)
- Stage V: Volvo D8 235kW (315hp)

#### 2

#### **IMPACT CHAMBER**

- 1030mm (41") x 790mm (31" crusher inlet
- 1000mm wide (40") x 1034mm diameter (41.5") rotor
- Max OSS 150mm (6") upper, 75mm (3") lower
- Min CSS 50mm (2") upper 20mm (3/4") lower
- 2 high / 2 low configuration as standard
- Hydraulic adjust and hydrauli overload as standard

#### 3

#### **CONVEYORS**

- 1000mm (40") Wide product conveyor
- Product Conveyo discharge height 3.42m (11'3")

#### 6

## BY-PASS CONVEYOR OPTION

- 500mm (20") wide
- 2.48m (8' 2") discharge height

#### 5

#### **CONTROL SYSTEM**

 Simple intuitive pus button operation





#### **CRUSHER DRIVE:**

Extremely efficient diesel direct drive for optimal fuel efficiency and performance



1

The Cobra 290R is a versatile and easy to use Impact crusher that can operate in the most demanding of applications such as Reinforced Concrete, Recycled Asphalt, Construction and Demolition waste and Natural Rock. The integrated Afterscreen system on the Cobra 290R ensures the required product specification is achieved with oversize material either being recirculated back to the Crusher or else stockpiled.

#### 1

#### **AFTERSCREEN**

- 2.74m x 1.5m (9' x 5') single deck screen
- Side tensioned mesh

#### 2

#### **OVERSIZE CONVEYOR**

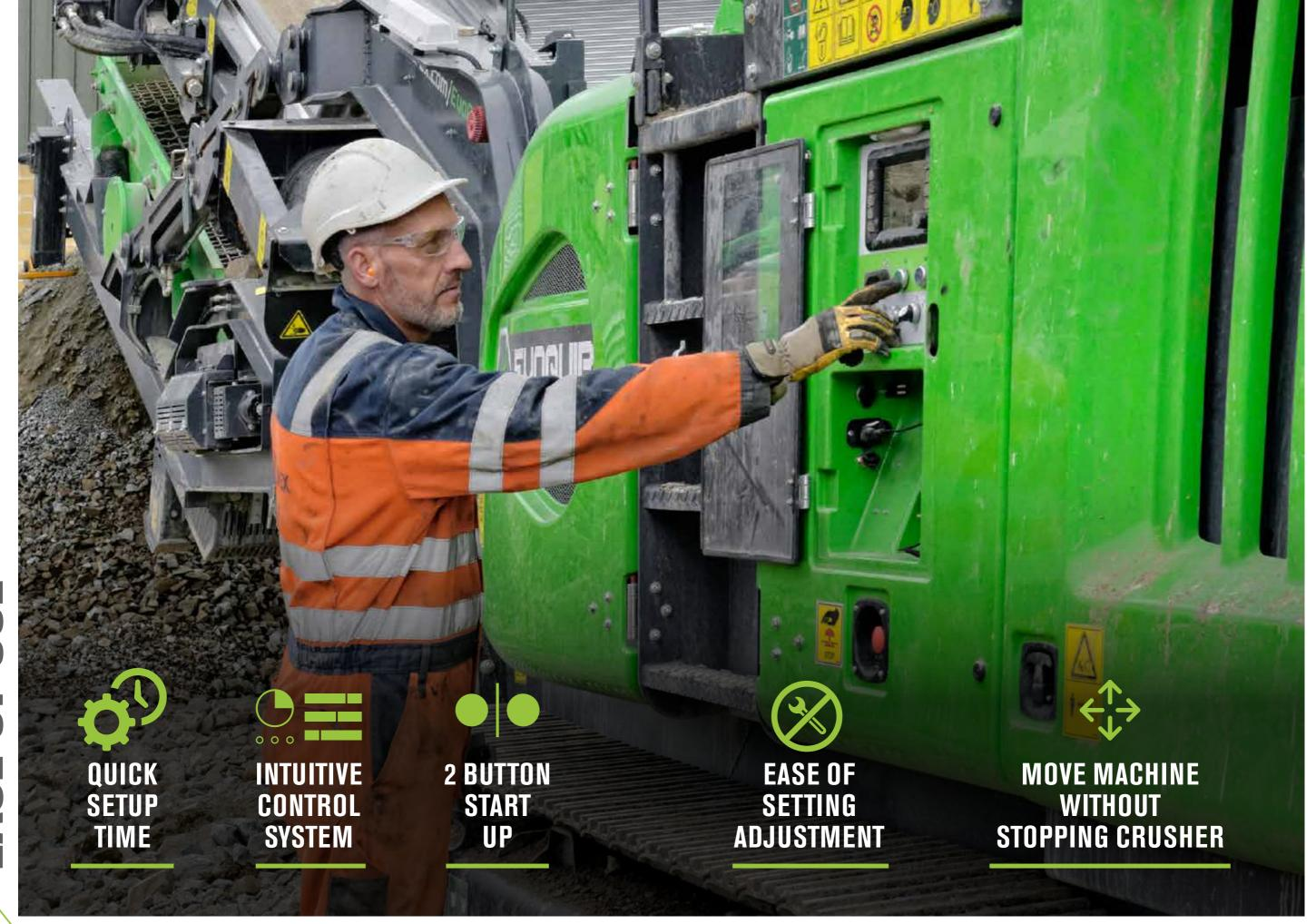
- 500mm (20") wide belt
- Variable speed
- Conveyor can be hydraulically rotated between recirculation mode and stockpile more
- 3.2m (10' 6") discharge height in stockpile mode


#### 3


#### **FINES CONVEYOR**

- 1200mm (4/") wide belt
- 3m (9' 10") discharge heigh













# PRODUCT CONVEYOR

can be removed for maintenance



### **EXCELLENT**

ground level access to all service points



to improve serviceability and aid maintenance







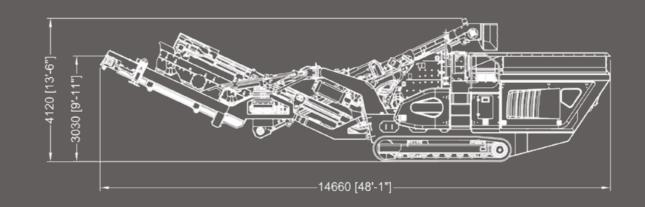


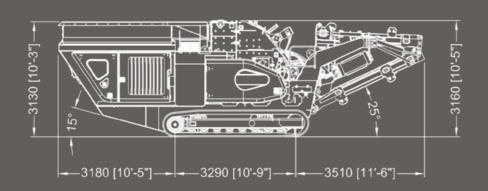


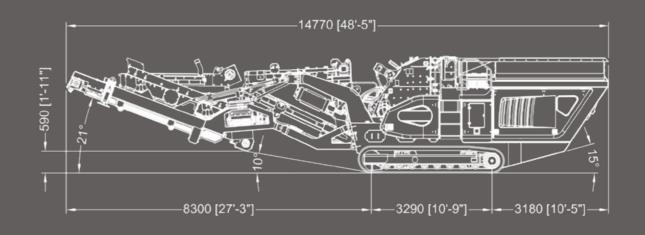


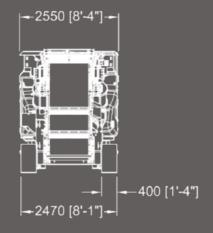


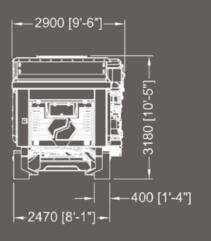
# 12620 [41'-5"]











COBRA 290R

**DIMENSIONS** 

The material in this document is for information only and is subject to Terex assumes no liability resulting from errors or omissions in this document, or from the use of the information contained herein. Due to continual product development we reserve the right to change specifications without notice. Photographs are for illustrative purposes only, some or all of the machines in the illustrations may be fitted with optional extras. Copyright 2019 Terex GB Limited.
Published and Printed in February 2019.

200 Coalisland Road,
Dungannon, Co. Tyrone, BT714DR **Tel:** +442887718500 **Email:** evoquip@terex.com

